





FACE FORWARD BRIGHT EYES LIP KICK





FACEORWARD

A bright, radiant complexion is always in style.



Be brighter with min-a-real cream-to-powder mineral foundation and glowdacious illuminating powder.







Be brighter with keep it going longwear eyeliner and shadow in compacts naturalist and paradiso.



Be brighter with gloss gorgeous stay on lip stain and gloss on lip gloss.





GET THE LOOK

Celebrity makeup artist Mai Quynh breaks down the season's hottest trendsfrom bold lips and lids to flawless complexions, she's got the inside track on the latest and greatest must-have beauty looks.



FACE FORWARD

MAI'S TIP:

"Gorgeous skin is great for every season. Getting fresh, dewy skin is easy when using glowdacious A great trick for flawless skin is applying foundation with a foundation brush and then blending in the edges with a damp sponge."

FACE: Apply min-a-real in a complementary shade to even skin tone. Dust glowdacious in shade prettied up all over the face.

EYES: Sweep i-mark metallics in shade sugar sugar along the brow bones and lids. Run what a line in shade wee hours across the upper lash lines, drawing the line slightly beyond the outer corners of the eyes and upward for a slight winged effect. Brush two coats of lash all you want in shade black on upper lashes.

CHEEKS: Apply **just pinched** in shade **cheeky** to the apples of the cheeks and blend upward.

LIPS: Apply glow baby glow in shade honey.



VIOLET FEMME

MAI'S TIP:

"Violet looks beautiful on any eye color. There are many ways to wear violet—you can have a sheer wash of color on the eyelids or smudge a plum pendalong the top and bottom lash lines. If you're wearing a pale lavender color, it's important to keep the lashes defined, so always wear mascara."

FACE: Apply get a tint in a complementary shade all over the face.

EYES: Apply i-mark in shade violet ink over the lids up to the crease and along the lower lash lines. Sweep i-mark in shade pink dust from the crease up to the brow bones and blend. Apply shade mystical on the inner corners of the eyes. Line the outer corner of eyes and lower lash lines with no place to run in shade ultra violet. Brush two coats of lash all you want in shade black on the upper and lower lashes.

CHEEKS: Sweep good glowing in shade kitten glo on the apples of the cheeks and dust all the highlights over the face for a luminous glow.

LIPS: Apply gloss gorgeous in shade bare.



BRIGHT EYES

MAI'S TIP:

colors on the eyes it's always safe to pair them with a neutral lip and cheek. If you'd like to wear more color on the cheeks lip, go sheer and not too opaque

FACE: Apply min-a-real in a complementary shade to even skin tone. Touch up with matte-nificent in a complementary shade to stay shine free.

EYES: Using keep it going compact naturalist, sweep the bronze shade over the lids, then apply the turquoise shade along the bottom lash lines for extra definition. Sweep two coats of lash all you want in shade black on the upper and lower lashes.

CHEEKS: Dust **good glowing** in shade **hush baby** on apples of the cheeks and blend upward.

LIPS: Apply lipclick in shade honey bunny.



MAI'S TIP:

'Having a bright pop of color of the lip is a great way to awaker your face. You can also add a hint of color in your eyeliner along the top lash line to make the look more modern and fun

FACE: Apply powder buff in a complementary shade for a soft, fresh face. Dust touch & glow all over for a hint of glow.

EYES: Using on the dot neutral eye color compact, apply shade 5 (count from upper left corner of palette, left to right) across lids, then follow with shade 4 in the crease and blend. Run no place to run in shade foxy brown across the upper lash lines. Sweep two coats of lash all you want in shade black on the upper and lower lashes.

CHEEKS: Dust on good glowing in shade after glo.

LIPS: Apply gloss gorgeous in shade showy.



A fter a successful collaboration on an exclusive Minkoff for mark. handbag, Rebecca Minkoff asked us to partner with her again to create a signature makeup look for her Spring 2012 runway show. She worked with Mai Quynh on evolving the look, and the results—a clean, fresh face with a burst of color—showcased spring trends and the Minkoff collection perfectly.

"I really liked working with Rebecca. We wanted to keep the makeup clean and simple—pretty skin with a bold pop of color on the lips. This look is great for the runway, but it's also great for anyone to try at home."

—Mai Quynh



Scan the code with your smartphone to see behind the scenes from the show!



E

WORD ONTHE STREET

Our fans are anything but quiet about their enthusiasm for mark. and these products. We think they're fantastic must-have items, but don't just take our word for it...

"The get bright highlighter highlights the tops of your cheekbones, under your eye brow, the inner corner of your eye, your cupid's bow... basically anywhere you want to reflect light and look dewy. Amazing!"

SYIAH BENSON

f

get bright hook up highlighter

touch & glow shimmer cream cubes all over face palette



"If you are like me and love beautiful washes of color on your lids, then this compact is for you. This would be great on a summer vacation or partying up the summer nights."

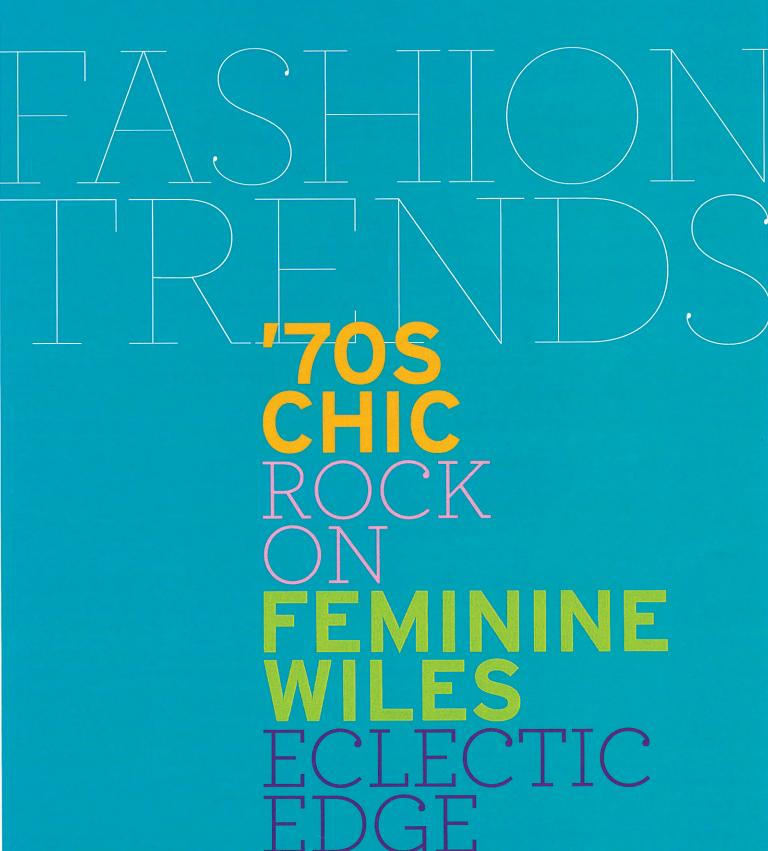
MEGM ON MEETMARK.COM




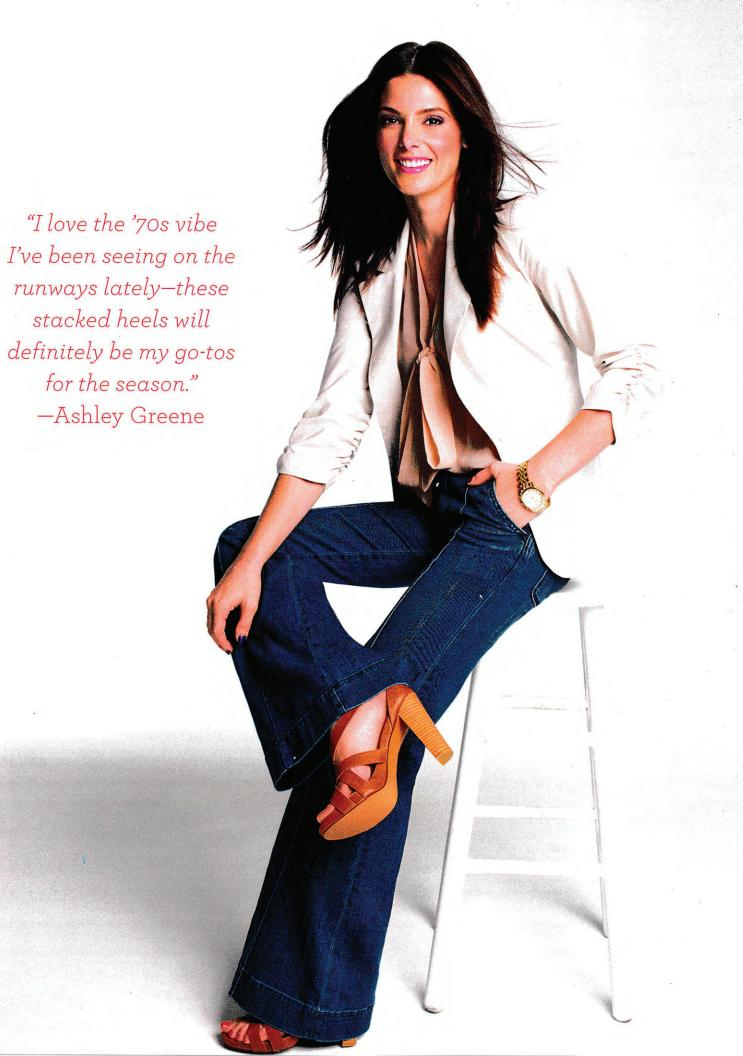


Hamptons Fragrance
Effortless elegance
and a beach-y cool
style—clean, pristine
watery notes instantly
take you there.











ROCK

'80s rock 'n' roll street style gets a cutting edge reboot-go big and heavy on the hardware with studs, zippers and silver accents, while hits of vivid color take this trend over the top.



Rock on with chain reaction earrings (above), walk the line ring, a little bit of edge jacket (right), on the bright track sweatpant jeans (right), i'm hooked bracelet, rebecca minkoff delight bag (opposite page) and double skull ring (opposite page).









Modern silhouettes with flirty draping give this trend a romantic feel, while bright oversized accessories add a



Sparkle with see and be scene dress (opposite page), decked out necklace (above, opposite page), pick a posey earrings and show off ring.



fresh and contemporary twist.





ECLECTIC

EDGE

Part downtown, part vintage-totally eclectic. Mix it up with flea market finds and unexpected contemporary pieces to make this bold trend anything but mainstream.



Mix it up with boho blend scarf, sunny outlook sandals, layer up bracelets, heat wave hoop set, going to new lengths skirt (opposite page) and taupe and glory bag (opposite page).







BOLDER BRIGHTER

From beauty that isn't afraid to take chances to fashion that knows how to make an impact—here's what's coming your way...and it all starts this spring.

